

# **COURSE OVERVIEW IE0995 Advanced Certificate in Instrumentation Calibration**

#### **Course Title**

Advanced Certificate in Instrumentation Calibration

#### **Course Date/Venue**

October 06-10, 2024/ Club B Meeting Room, Ramada Plaza by Wyndham Istanbul City Center, Istanbul, Turkey

#### **Course Reference**

IE0995

# Course Duration/Credits

Five days/3.0 CEUs/30 PDHs





## **Course Description**



This practical and highly-interactive course includes various practical sessions and exercises. Theory learnt will be applied using one of our state-of-the-art simulators.



This course is designed to provide participants with a detailed and up-to-date overview of instrumentation calibration. lt covers enhancement of the skills and knowledge of the instrumentation fitter in order to increase their productivity and quality in the work; the good understanding of instrumentation calibration; the scope and characteristics of the discrete-state process control; the control loop characteristics and the instrumentation in hazardous areas; and the different types of instrument devices and features in the ship.



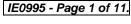
During this interactive course, participants will learn to install instruments and the process of tuning and adjustment of control system; calibrate different types of devices; benchmark procedures for float (Fluke 55008), deadweight tester and BEAMEX (MC5); and recognize the controller (PID), transmitter, PLC, pressure and Team controllers.



















# **Course Objectives**

Upon successful completion of the course participants will be able to:-

- Apply and gain an advanced knowledge on instrumentation calibration
- Enhance the skills and knowledge of the instrumentation fitter in order to increase their productivity and quality in the work
- Carryout instrumentation calibration and discuss the scope and characteristics of the discrete-state process control
- Determine the control-loop characteristics and apply instrumentation in hazardous areas
- Recognize the different types of instrument devices and features in the ship
- Test, check and install instruments and identify the process of tuning and adjustment of control system
- Perform calibration for different types of devices including benchmarking procedures for float (Fluke 55008), deadweight tester and BEAMEX (MC5)
- Recognize the controller (PID), transmitter, PLC, pressure and Tem controllers

## Who Should Attend

This course provides an overview of all significant aspects and considerations of instrumentation calibration for instrumentation fitters.

## **Training Methodology**

All our Courses are including Hands-on Practical Sessions using equipment, State-ofthe-Art Simulators, Drawings, Case Studies, Videos and Exercises. The courses include the following training methodologies as a percentage of the total tuition hours:-

30% Lectures

20% **Practical Workshops & Work Presentations** 

Hands-on Practical Exercises & Case Studies 30%

20% Simulators (Hardware & Software) & Videos

In an unlikely event, the course instructor may modify the above training methodology before or during the course for technical reasons.

## **Course Certificate(s)**

(1) Internationally recognized Wall Competency Certificates and Plastic Wallet Card Certificates will be issued to participants who completed a minimum of 80% of the total tuition hours and successfully passed the exam at the end of the course. Certificates are valid for 5 years.


Recertification is FOC for a Lifetime.





















# **Sample of Certificates**

The following are samples of the certificates that will be awarded to course participants:-







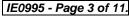






















(2) Official Transcript of Records will be provided to the successful delegates with the equivalent number of ANSI/IACET accredited Continuing Education Units (CEUs) earned during the course.


























#### **Certificate Accreditations**

Certificates are accredited by the following international accreditation organizations: -

The International Accreditors for Continuing Education and Training (IACET - USA)

Haward Technology is an Authorized Training Provider by the International Accreditors for Continuing Education and Training (IACET), 2201 Cooperative Way, Suite 600, Herndon, VA 20171, USA. In obtaining this authority, Haward Technology has demonstrated that it complies with the ANSI/IACET 2018-1 Standard which is widely recognized as the standard of good practice internationally. As a result of our Authorized Provider membership status, Haward Technology is authorized to offer IACET CEUs for its programs that qualify under the ANSI/IACET 2018-1 Standard.

Haward Technology's courses meet the professional certification and continuing education requirements for participants seeking Continuing Education Units (CEUs) in accordance with the rules & regulations of the International Accreditors for Continuing Education & Training (IACET). IACET is an international authority that evaluates programs according to strict, research-based criteria and guidelines. The CEU is an internationally accepted uniform unit of measurement in qualified courses of continuing education.

Haward Technology Middle East will award 3.0 CEUs (Continuing Education Units) or 30 PDHs (Professional Development Hours) for participants who completed the total tuition hours of this program. One CEU is equivalent to ten Professional Development Hours (PDHs) or ten contact hours of the participation in and completion of Haward Technology programs. A permanent record of a participant's involvement and awarding of CEU will be maintained by Haward Technology. Haward Technology will provide a copy of the participant's CEU and PDH Transcript of Records upon request.



Haward Technology is accredited by the British Accreditation Council for Independent Further and Higher Education as an International Centre. BAC is the British accrediting body responsible for setting standards within independent further and higher education sector in the UK and overseas. As a BAC-accredited international centre, Haward Technology meets all of the international higher education criteria and standards set by BAC.

## **Accommodation**

Accommodation is not included in the course fees. However, any accommodation required can be arranged at the time of booking.

















# Course Instructor(s)

This course will be conducted by the following instructor(s). However, we have the right to change the course instructor(s) prior to the course date and inform participants accordingly:



Mr. Sydney Thoresson, PE, BSc, is a Senior Electrical & Instrumentation Engineer with over 40 years of extensive experience within the Petrochemical, Utilities, Oil, Gas and Power industries. His specialization highly evolves in Electrical Drawing and Schematics, Hazardous Area Classification, Intrinsic Safety, Liquid & Gas Flowmetering, Custody

Measurement, Ultrasonic Flowmetering, Loss Control, Gas Measurement, Process Control Instrumentation, Compressor Control & Protection, Control Systems, Programmable Logic Controllers (PLC), SCADA, Distributed Control Systems (DCS) especially in Honeywell DCS, H&B DCS, Modicon, Siemens, Telemecanique, Wonderware and Adrioit. Moreover, he has vast experience in the field of Safety Instrumented Systems (SIS), Safety Integrity Level (SIL), Emergency Shutdown (ESD), Flowmetering & Custody Measurement, Multiphase Flowmetering, Measurement and Control, Mass Measuring System Batching (Philips), Arc Furnace Automation-Ferro Alloys, Walking Beam Furnace, Blast Furnace, Billet Casting Station, Cement Kiln Automation, Factory Automation and Quality Assurance Accreditation (ISO 9000 and Standard BS 5750).

During Mr. Thoresson's career life, he has gained his thorough and practical experience through various challenging positions such as a Project Manager, Contracts Manager, Managing Director, Technical Director, Divisional Manager, Plant Automation Engineer, Senior Consulting Engineer, Senior Systems Engineer, Consulting Engineer, Service Engineer and Section Leader from several international companies such as Philips, FEDMIS, AEG. DAVY International. BOSCH Instrumentation and Control. Billiton. Endress/Hauser, Petronet, Iscor, Spoornet, Eskom and Afrox.

Mr. Thoresson is a Registered Professional Engineering Technologist and has a National Higher Diploma (NHD) & a National Diploma in Radio Engineering from the Witwatersrand Technikon. Further, he is a Certified Instructor/Trainer, a Certified Internal Verifier/Assessor/Trainer by the Institute of Leadership & Management (ILM), an active member of the International Society of Automation (ISA) and the Society for Automation, Instrumentation, Measurement and Control (SAIMC).





















## **Course Fee**

**US\$ 6,000** per Delegate + **VAT**. This rate includes Participants Pack (Folder, Manual, Hand-outs, etc.), buffet lunch, coffee/tea on arrival, morning & afternoon of each day.

#### **Course Program**

The following program is planned for this course. However, the course instructor(s) may modify this program before or during the course for technical reasons with no prior notice to participants. Nevertheless, the course objectives will always be met:

Day 1: Sunday 06th of October 2024

Day 1:	Suriday 06" of October 2024
0730 - 0800	Registration & Coffee
0800 - 0815	Welcome & Introduction
0815 - 0830	PRE-TEST
0830 - 0930	Discrete-State Process Control
	Definition of Discrete-State Control • Characteristic if the System
0930 - 0945	Break
0945 - 1100	Discrete-State Process Control (cont'd)
	Relay Controllers & Ladder Diagrams • Programmable Logic Controllers
	(PLCS)
1100 – 1215	Control-loop Characteristics
	Control System Configurations • Multivariable Control Systems •
	Control System Quality • Stability • Process Loop Tuning
1215 - 1230	Break
1230 - 1420	Practical Session # 1
1420 - 1430	Recap
1430	Lunch & End of Day One

Day 2: Monday 07th of October 2024

Duy L.	monday or or colober 2024
0730 - 0930	Instrumentation in Hazardous Areas
	Hazardous Area Classifications
0930 - 0945	Break
0945 - 1100	Instrumentation in Hazardous Areas (cont'd)
	Enclosure Classification Designations
1100 – 1215	Instrumentation in Hazardous Areas (cont'd)
	Intrinsically Safe Design
1215 - 1230	Break
1230 - 1420	Practical Session # 2
1420 - 1430	Recap
1430	Lunch & End of Day Two

Day 3: Tuesday 08<sup>th</sup> of October 2024

0730 - 0930	Types & Features of Instrument Devices
0930 - 0945	Break
0945 - 1100	Calibration for Different Types of Devices





















1100 – 1215	Calibration for Different Types of Devices (cont'd)
1215 - 1230	Break
1230 - 1420	Practical Session # 3
1420 - 1430	Recap
1430	Lunch & End of Day Three

Day 4: Wednesday 09th of October 2024

,	
0730 - 0930	Benchmark for Float (Fluke 55008) - Voltage, Frequency, RTI, Oms
	& Resistance
0930 - 0945	Break
0945 – 1100	Benchmark for Deadweight Tester (for pressure)
1100 - 1215	Benchmark for BEAMEX (MC5)- Multi-Voltage & Pressure
1215 - 1230	Break
1230 - 1420	Practical Session # 4
1420 – 1430	Recap
1430	Lunch & End of Day Four

Day 5: Thursday 10<sup>th</sup> of October 2024

Day J.	Thursday to of October 2024
0730 - 0930	Controller (PID)- Calibration & General Knowledge
	Transmitter (Calibration for Pneumatic System)
0930 - 0945	Break
0945 – 1100	PLC (Setting & Programming)
	Pressure & Tem Controllers
1100 – 1215	Practical Session # 5
1215 – 1230	Break
1230 - 1300	Practical Session # 5 (cont'd)
1300 - 1315	Course Conclusion
1315 – 1415	COMPETENCY EXAMINATION
1415 – 1430	Presentation of Certificates
1430	Lunch & End of Course















# **Practical Sessions**

Theis Practical and highly-interactive course includes real-life case studies and exercises: -



**Allen Bradley SLC 500 Simulator** 



**Allen Bradley Micrologix 1000** Simulator (Analog)



**Allen Bradley Micrologix 1000** Simulator (Digital)




**Allen Bradley SLC 5/03** 






















**Allen Bradley WS5610 PLC Simulator PLC5** 



Siemens S7-1200 Simulator



Siemens S7-400 Simulator



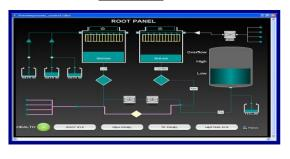
**Siemens SIMATIC S7-300** 



**GE Fanuc Series 90-30 PLC Simulator** 



Siemens S7-200 Simulator



**HMI SCADA** 









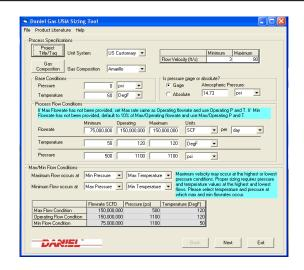




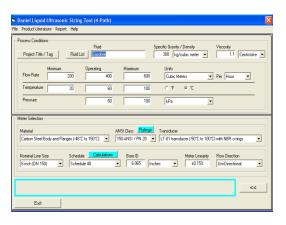




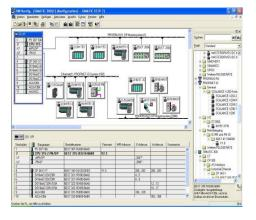




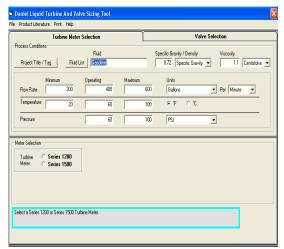
**Gas Ultrasonic Meter (USM) Sizing Tool Simulator** 



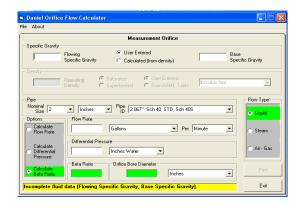
**Liquid Ultrasonic Meter Sizing Tool Simulator** 




**Siemens SIMATIC Step 7 Professional Software** 



**Liquid Turbine Meter and Control Valve Sizing Tool Simulator** 



**Orifice Flow Calculator Simulator** 



**AutoSIM – 200 Automation Simulator** 

#### **Course Coordinator**

Mari Nakintu, Tel: +971 2 30 91 714, Email: mari1@haward.org











