

<u>COURSE OVERVIEW HE0002S5</u> <u>Certified HAZOP Leader</u> <u>Advanced Process Hazard Analysis (PHA) Methods & Leadership</u> (HAZOP, What-if, FMEA)

Course Title

Certified HAZOP Leader: Advanced Process Hazard Analysis (PHA) Methods & Leadership (HAZOP, What-if, FMEA)

Course Date/Venue

September 09-13, 2024/Glasshouse Meeting Room, Grand Millennium Al Wahda Hotel, Abu Dhabi, UAE

(30 PDHs)

Course Reference HE0002S5

<u>Course Duration/Credits</u> Five days/3.0 CEUs/30 PDHs

Course Description









ss ip

This practical and highly-interactive course includes various practical sessions and exercises. Theory learnt will be applied using our state-of-the-art simulators.

Old approaches to safe design in the process industry relied on the application of codes of practice and the design was usually based upon experience from specialists and operators in the industry. Such methods were able only to take into account problems and accidents that had already happened. With introduction of new technologies, unconventional design, complex plants and short operating experience, a proper PHA study is now a mandatory tool to identify potential hazards and operability problems.

PHA is a systematic multidisciplinary team study intended to identify and analyze the significance of potential process hazards and make initial recommendations for eliminating hazards, for reducing the consequences of potential accidents and for improving general facility safety.

PHA methods are used for new plants as well as for modifications to existing design. The methods have been developed primarily for the process industry and have been applied in great scale in the Oil and Gas sector. However, the PHA techniques are now applied with success for other industries such as offshore construction, power and water projects, space and military industries, and environment studies.

HE0002S5 - Page 1 of 10





This course is designed to provide the participants with the knowledge and group leadership skills to lead teams in effective Process Hazards Analysis (PHA) studies. The course is based on OSHA 29CFR Part 1910 Process Safety Management (PSM) regulations and was developed using instruction techniques and audio-visual materials specifically designed for engineers and supervisors. There is a focus on developing a practical understanding of what it takes to plan and lead a successful study and on practicing new skills. Participants will be provided with comprehensive training and resource materials.

Course Objectives

Upon successful completion of this course, each participant will be:-

- Get a certificate as a "Certified HAZOP Leader"
- Apply the methodology of the PHA review techniques in general and the HAZOP technique in particular based on the International Standard IEC 61882 and identify the role of the independent chairman and the HAZOP team
- Determine the minimum Engineering Documents and drawings required to complete a satisfactory HAZOP report and illustrate the structure and content of such Report
- Apply the HAZOP tool to process design of existing or new facilities including interface, start up and commissioning of a plant
- Assess the risk level/criticality associated with control loop/equipment failure and practice the major techniques for hazard identification
- List the responsibilities involved in the PHA leadership and the skills necessary for leading PHA studies
- Practice the various PHA techniques including What-If, HAZOP and FMEA using real life cases and use commercial software as useful tools in the facilitation of Process Hazards Analysis

Exclusive Smart Training Kit - H-STK[®]



Participants of this course will receive the exclusive "Haward Smart Training Kit" (H-STK[®]). The H-STK[®] consists of a comprehensive set of technical content which includes electronic version of the course materials, sample video clips of the instructor's actual lectures & practical sessions during the course conveniently saved in a **Tablet PC**.

Who Should Attend

This course provides an overview of all significant aspects and considerations of PHA for those who are involved in the management, engineering (design, process, chemical, facilities, instrumentation and control), operations and safety of process operations. Engineers, safety/environment personnel, plant operators, area managers, projects and maintenance personnel will benefit from the practical approach presented in this course.



HE0002S5 - Page 2 of 10





Course Certificate(s)


(1) Internationally recognized Competency Certificates and Plastic Wallet Cards will be issued to participants who completed a minimum of 80% of the total tuition hours and successfully passed the exam at the end of the course. Successful candidate will be certified as a "*Certified HAZOP Leader*". Certificates are valid for 5 years.

Recertification is FOC for a Lifetime.

Sample of Certificates

The following are samples of the certificates that will be awarded to course participants:-









HE0002S5 - Page 3 of 10

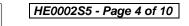




(2) Official Transcript of Records will be provided to the successful delegates with the equivalent number of ANSI/IACET accredited Continuing Education Units (CEUs) earned during the course











Certificate Accreditations

Haward Technology is accredited by the following international accreditation organizations:-

The International Accreditors for Continuing Education and Training (IACET - USA)

Haward Technology is an Authorized Training Provider by the International Accreditors for Continuing Education and Training (IACET), 2201 Cooperative Way, Suite 600, Herndon, VA 20171, USA. In obtaining this authority, Haward Technology has demonstrated that it complies with the **ANSI/IACET 2018-1 Standard** which is widely recognized as the standard of good practice internationally. As a result of our Authorized Provider membership status, Haward Technology is authorized to offer IACET CEUs for its programs that qualify under the **ANSI/IACET 2018-1 Standard**.

Haward Technology's courses meet the professional certification and continuing education requirements for participants seeking **Continuing Education Units** (CEUs) in accordance with the rules & regulations of the International Accreditors for Continuing Education & Training (IACET). IACET is an international authority that evaluates programs according to strict, research-based criteria and guidelines. The CEU is an internationally accepted uniform unit of measurement in qualified courses of continuing education.

Haward Technology Middle East will award **3.0 CEUs** (Continuing Education Units) or **30 PDHs** (Professional Development Hours) for participants who completed the total tuition hours of this program. One CEU is equivalent to ten Professional Development Hours (PDHs) or ten contact hours of the participation in and completion of Haward Technology programs. A permanent record of a participant's involvement and awarding of CEU will be maintained by Haward Technology. Haward Technology will provide a copy of the participant's CEU and PDH Transcript of Records upon request.

• *** • BAC

British Accreditation Council (BAC)

Haward Technology is accredited by the **British Accreditation Council** for **Independent Further and Higher Education** as an **International Centre**. BAC is the British accrediting body responsible for setting standards within independent further and higher education sector in the UK and overseas. As a BAC-accredited international centre, Haward Technology meets all of the international higher education criteria and standards set by BAC.

Training Methodology

All our Courses are including **Hands-on Practical Sessions** using equipment, State-of-the-Art Simulators, Drawings, Case Studies, Videos and Exercises. The courses include the following training methodologies as a percentage of the total tuition hours:-

30% Lectures

- 20% Practical Workshops & Work Presentations
- 30% Hands-on Practical Exercises & Case Studies
- 20% Simulators (Hardware & Software) & Videos

In an unlikely event, the course instructor may modify the above training methodology before or during the course for technical reasons.



HE0002S5 - Page 5 of 10





Course Instructor(s)

This course will be conducted by the following instructor(s). However, we have the right to change the course instructor(s) prior to the course date and inform participants accordingly:



Mr. Raymond Tegman is a **Senior HSE Consultant** with extensive experience within the **Oil & Gas**, **Petrochemical** and **Refinery** industries. His broad expertise widely covers in the areas of Process Safety Management (**PSM**), Process Hazard Analysis (**PHA**), Techniques, **HAZOP**, **HSE** Risk, **Pre-Start-up Safety** Reviews, **HSE Risk** Identification, Assessments & Audit, **HSE Risk** Assessment & Management Concepts, **HSE Management** Policy & Standards, **HSSE Emergency Response & Crisis Management**

Operations, Confined Space Entry, Quantitative Risk Assessment (QRA), Hazardous Materials & Chemicals Handling, Safety Precaution & Response Action Plan, Hazard & Risk Assessment, Task Risk Assessment (TRA), Rigging Safety Rules, Machinery & Hydraulic Lifting Equipment, Radiation Safety & Protection, Radioactive Waste Management, Radiation Protection Instrumentation, Handling Hazardous Chemicals, Spill Containment, Fire Protection, Fire Precautions, Incidents & Accidents Reporting, HSEQ Audits & Inspection, HSEQ Procedures, Environmental Awareness, Waste Management Monitoring, Emergency Planning, Emergency Management, Working at Heights, Root Cause Analysis, HSE Rules & Regulations, Incident Command, Accident & Incident Investigation, Emergency Response Procedures, Job Safety Analysis (JSA), Behavioural Based Safety (BBS), Fall Protection, Work Permit & First Aid, Lock-out/Tag-out (LOTO), Emergency Response, Construction Supervision, ISO 9001 and OHSAS 18001.

During his career life, Mr. Tegman has gained his practical and field experience through his various significant positions and dedication as the **Operations Manager**, **Safety & Maintenance Manager**, **Safety Manager**, **Road/Traffic Supervisor**, **Assessor/Moderator**, **Safety Consultant**, **Safety Advisor**, **Safety Officer** and **Liaison Officer** from Zero Harm, SHRA Training & Services (Health & Safety), Road Crete, Balwin Property Development, DEME International, Gladstone Australia, Godavari Gas Pipeline and New Castle NCIG.

Accommodation

Accommodation is not included in the course fees. However, any accommodation required can be arranged at the time of booking.

Course Fee

US\$ 5,500 per Delegate + **VAT**. This rate includes H-STK[®] (Haward Smart Training Kit), buffet lunch, coffee/tea on arrival, morning & afternoon of each day.



HE0002S5 - Page 6 of 10





Course Program

The following program is planned for this course. However, the course instructor(s) may modify this program before or during the course for technical reasons with no prior notice to participants. Nevertheless, the course objectives will always be met:

Day 1:	Monday, 09th of September 2024
0730 - 0800	Registration & Coffee
0800 - 0815	Welcome & Introduction
0815 - 0830	PRE-TEST
0830 - 0930	PHA-HAZOP Leadership & Management Facilitation & Competency
0930 - 0945	Break
0945 – 1100	Secrets of Successful HAZOP Facilitating & ScribingBePreparedAnticipateIssuesManageExpectationsConsiderPre-PopulatingStayFocusedLookAheadClarify& ConfirmAdapt toDifferentStylesConclusion
1100 - 1230	Building Competency in Internal PHA/HAZOP Leaders Developing & Maintaining Organization • Developing, Measuring & Maintaining Individual Competency • Content & Goal of Each Training Module and Follow-on Coaching
1230 - 1245	Break
1245 – 1420	Building Competency in Internal PHA/HAZOP Leaders (cont'd) Case Studies – Examples of Results Achieved on Building PHA/HAZOP Competency • Acronyms Used • Minimum PHA Leadership Competency Requirements within PII
1420 – 1430	Recap Using this Course Overview, the Instructor(s) will Brief Participants about the Topics that were Discussed Today and Advise Them of the Topics to be Discussed Tomorrow
1430	Lunch & End of Day One

Day 2:	Tuesday, 10 th of September 2024
-	PHA-HAZOP Leadership & Management, Leadership Principles &
0730 - 0930	Management
	HAZOP Leadership Principles
0930 - 0945	Break
0945 - 1100	PHA-HAZOP Leadership & Management, Leadership Principles &
	Management (cont'd)
	HAZOP Management
	PHA-HAZOP Study Preparations
1100 - 1230	What is Hazard • What is Risk? • Likelihood of Occurrence (Qualitative &
	<i>Quantitative)</i> • <i>Severity Definitions (Qualitative)</i> • <i>Process Hazard Analysis</i> •
	Hazard Reduction Techniques • Risk Assessment Options
1230 - 1245	Break
1245 - 1315	PHA-HAZOP Study Preparations (cont'd)
	8 Steps for Risk Management • Layers of Protection • Triggers for Early
	Management Risk Review • Information Required for Early Reviews • Prepare
	for the Review • More Detailed List of Desired Information • Detailed List





HE0002S5 - Page 7 of 10 HE0002S5-09-24|Rev.905|13 August 2024





1315 - 1420	Fundamentals of Risk AssessmentHazard Classification & Control • PSM Summary • Risk Management • WhatDo we mean by "Risk"? • As Low as Reasonably Practicable (ALARP) • RiskConcepts • Risk Significance • 100% Safe?
1420 – 1430	Recap Using this Course Overview, the Instructor(s) will Brief Participants about the Topics that were Discussed Today and Advise Them of the Topics to be Discussed Tomorrow
1430	Lunch & End of Day Two

Wednesday, 11th of September 2024 Day 3: **Risk Assessment Process** *Risk Assessment* • *When/Why do Risk Assessment?* • *The Basic Steps of a PRA* 0730 - 0930 • The Basic Steps of a QRA • Frequency Analysis • The Fault Tree, The Event, & the Event Tree • Fault Tree Analysis • Sample Event Tree • Sources of Data 0930 - 0945 Break Risk Significance (Measure) Relative vs. Absolute • The Basic Steps of A QRA • Risk Measure • Fatal Accident Rate • Common FAR Figures (UK) • Safety Layer of Protection Analysis • Risk Acceptability Template • Safety Integrity Level • Risk Analysis • Risk Assessment • Fault & Event Trees • Examples of Risk Measures • A Multimedia, Multiple Pathway Exposure Model • HIRA Procedure • Risk Management Without or With Numbers • Risk Management 0945 - 1045 Without Numbers • As Low as Reasonably Practicable • Meaning of ALARP • Definition of ALARP • Levels of Risk & ALARP • Risk Matrix • Risk Significance • Risk Calculator-Easy Program • Risk Acceptance Graph • Hazard Effects Management Process (HEMP) • Bow Tie • The Swiss Cheese Model of Accident Causation (Reason) • Safety Management Based on the Reason *Model* • *Safety Management Cycle* • *The Basic Steps of a QRA* • *Acceptability* of Risk • Risk Mitigation HAZID (Hazard Identification) 1045 - 1115 Introduction-HAZID (Hazard Identification) • The Basic Steps of a PHA • The Basic Steps of a QRA **Consequence** Analysis *The Basic Steps of QRA* • *Consequence Analysis Process* • *Consequence Analysis* 1115 - 1230 Involves Estimating • Computer Models • The Basic Steps of a PHA • HAZID Requirements • HAZID Approach • Consultation 1230 - 1245 Break Conducting the HAZID HAZID Team Selection • HAZID Study Team • HAZID Team Planning • 1245 - 1420*Conducting the HAZID – Consider the Past, Present & Future • Conducting the* HAZID – HAZID Process • HAZID Techniques • Checklists Recap Using this Course Overview, the Instructor(s) will Brief Participants about the 1420 - 1430Topics that were Discussed Today and Advise Them of the Topics to be Discussed Tomorrow Lunch & End of Day Three 1430



HE0002S5 - Page 8 of 10





Day 4:	Thursday, 12 th of September 2024
-	Conducting the HAZID (cont'd)
0730 – 0800	Brainstorm • What if • HAZOP • Task Analysis • Fault Tree Analysis •
	<i>Review & Revision</i> • <i>Sources of Additional Information</i>
0000 0045	The PHA-HAZOP Study Team
0800 – 0945	The PHA Team • Selection of the Team • Guidance for PHA Leaders
0945 - 1000	Break
	The HAZOP Study
	Origins and Guidance of HAZOP • Purpose of HAZOP • HAZOP Methodology
	• Most Important Source for study: P & ID Diagram • Example of Line by Line
	Study • Objectives of HAZOP Studies • Four Basic Steps for HAZOP Studies
1000 – 1100	• A HAZOP Study has 5 Steps • HAZOP Study Procedures • Principle of the
	HAZOP Examination Phase • Basic Guidewords • Derived Guide Word for
	Deviations • Examination Phase of HAZOP Study • Choosing the Parts/Nodes
	for Study • Choosing the "Parts" for Study
	The HAZOP Study (cont'd)
	Concept of Change Paths • Change Path Concepts • Choosing the Parts/Nodes:
	Guidelines • Deviations Applied to the Change Path • Change Path Example for
	Assembly Task • Parts & Elements • Examples of Elements in a Part • Getting
1100 – 1230	Started: Choosing the Parts & the Elements • Creating Deviations • Line by
	Line Study • Creating Deviations: Guideword/Element Matrix Example •
	Elements First Examination Procedure • Guideword First Examination Procedure
	HAZOP Procedure Guideword First Examination Procedure HAZOP Procedure
1230 - 1245	Break
1245 - 1300	Video: HAZOP
1245 - 1500	
1300 - 1330	Developing of Specific Guidewords & Deviations
	Process Description • Logical Steps in the Processing of Each Deviations
	Identify Causes, Consequences & Actions for Deviations
	Process Description • Examples of Deviation Test • Complete the Following
	HAZOP Worksheet • Examples of Element First Examination Method •
1000 1100	Worksheet Formats • Causes of Deviations • Evaluating EUC Risks • Example of
1330 – 1420	a Safeguard in Place: Boiler Drum Level • Example of a Safeguard in Place:
	Definitions • Worksheet Example for Drum Level Hazard •
	Recommendation/Actions • Documenting the HAZOP • Conclusions • Points
	to Note for the Examination Work • What is HAZOP? • When to Perform a
	HAZOP? • HAZOP Background • Standards & Guidelines • Types of HAZOP
1420 - 1430	Recap
	Using this Course Overview, the Instructor(s) will Brief Participants about the
	Topics that were Discussed Today and Advise Them of the Topics to be Discussed
	Tomorrow
1430	Lunch & End of Day Four

Day 5:	Friday, 13 th of September 2024
0730 - 0800	HAZOP Team & Meetings Team Members & Responsibilities • Team Members • How to Be a Good HAZOP
	Participant • HAZOP Meeting • HAZOP Recording
0800 - 0930	Process HAZOP
	Prerequisites • HAZOP Procedure • Modes of Operation • Process HAZOP
	Worksheet Worksheet Entries
0930 - 0945	Break



HE0002S5 - Page 9 of 10 HE0002S5-09-24|Rev.905|13 August 2024

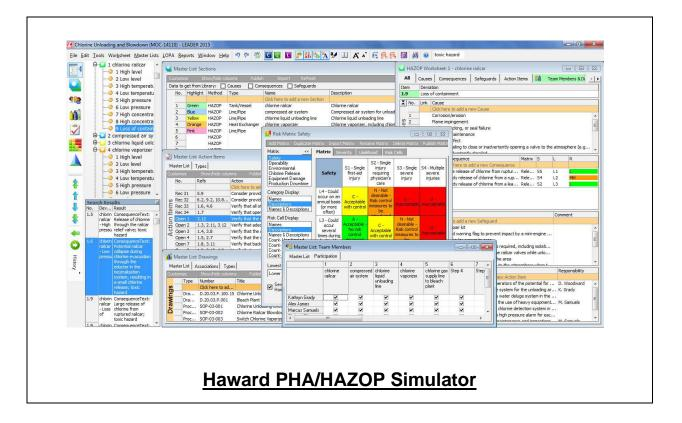




0945 - 1100	Process Parameters
	Examples of Process Parameters • Guidewords • Additional Guidewords •
	Guideword + Parameter
1100 - 1200	Procedure HAZOP
	What is a Procedure HAZOP? • Procedure • Guidewords • Alternative
	Guidewords
1200 – 1230	Reporting & Review
	Report Contents • Review Meetings
1230 – 1245	Break
1245 - 1300	Conclusions
	HAZOP Results • Advantages • Success Factors • Pitfalls and Objections
1300 - 1315	Course Conclusion
	Using this Course Overview, the Instructor(s) will Brief Participants about the
	Course Topics that were Covered During the Course
1315 – 1415	COMPETENCY EXAM
1415 – 1430	Presentation of Course Certificates
1430	Lunch & End of Course

Simulator (Hands-on Practical Sessions)

Practical sessions will be organized during the course for delegates to practice the theory learnt. Delegates will be provided with an opportunity to carryout various exercises using our state-of-the-art Haward PHA/HAZOP Software.



Course Coordinator

Mari Nakintu, Tel: +971 2 30 91 714, Email: mari1@haward.org



HE0002S5 - Page 10 of 10

